

University of South Carolina - Columbia

AlcoholEdu for College

Impact Report | 2020–2021 Academic Year

1

Dear University of South Carolina - Columbia partners,

The pressures and challenges facing higher education require bold and innovative solutions, including a strategic and comprehensive approach to safety, well-being, and inclusion.

Too often, campus leaders must react to preventable crises with enormous costs to their institutions and the communities they serve. Our work together is an investment in getting ahead of issues like sexual assault and harassment, discrimination and bias, substance misuse, and mental health through scalable, evidence-based prevention technology and data.

And the investment is worth it, both to the mission and business of higher education. Recent research from EVERFI found a strong relationship between institutional commitment to prevention and student achievement, retention, and post-graduate success. The impact you are making is directly connected to the most important priorities facing college and university leaders, from the well-being of your community to the success of your institution.

This report presents key insights from your EVERFI program to clearly demonstrate the impact and value of our work together. The data within this report spans the reach of the program, positive

training outcomes, campus culture and climate insights, comparative benchmarks, and focus areas for continued engagement. Our team of prevention experts have included strategic recommendations throughout to elongate the value of this program and elevate your ongoing impact.

I strongly encourage you to share this report with your campus leaders and partners, and to reach out to your EVERFI Account Manager for additional resources to support you in creating a future where your campus and community can thrive.


Sincerely,



SVP, Campus Prevention Network

EVERFI

EVERFI



Executive Summary	
Impact Snapshot	
AlcoholEdu and Your Students	1
Course Impact	1
Behavioral Intentions	1
Alcohol on Your Campus	1
College Effect	1
Examination of Drinking Rates	1
Drinking Rates, by Gender Identity	1
When Students Choose to Drink	1
Where Students Choose to Drink	1
Why Students Choose to Drink	1
Why Students Choose Not to Drink	20
High-Risk Drinking Behaviors	2
Impact of High-Risk Drinking	22
Student Drinking and Sexual Assault	23
Engaging Your Students	24
Appendix - Student Demographics	2
Supplemental Information	2
Prevention Framework	2
About AlcoholEdu for College	30
AlcoholEdu for College Course Map	3
Report References and Resource Links	32



Executive Summary

This school year,

7556 University of South Carolina - Columbia students took part in AlcoholEdu for College. This course, developed by prevention education and compliance experts, uses relatable scenarios and interactive elements to provide students with alcohol information, strategies for healthy behavior, and skills to support bystander intervention



Course Impact

AlcoholEdu is designed to equip your students with knowledge and skills to support healthier decisions related to alcohol.

University of South Carolina - Columbia students increased their knowledge of alcohol-related topics by 27%. When it comes to skills, 94% of your students agree that AlcoholEdu helped them establish a plan ahead of time to make responsible decisions about drinking, and 94% report that the education prepared them to help someone who may have alcohol poisoning.



Behavioral Intentions & Norms

Intention is a key variable in predicting behavior change. Change is driven, in part, by an individual's perception of the social environment surrounding behavior — the community norms.

Nationally, more students are choosing to regularly abstain from alcohol. At your school, 36% of students surveyed are abstainers and 27% are nondrinkers. Many perceive, that their peers are drinking more than they are, and may feel alienated by that perception.

Among students at University of South Carolina -Columbia who took AlcoholEdu, 69% agreed that the course changed their perceptions of others' drinking behavior. And a substantial number of your students after taking the course report that they intend to limit their drinking frequency (59%) or the number of drinks they consume (64%).



Drinking Motivation

At University of South Carolina - Columbia , the top reason students choose to drink is "To have a good time with your friends" (60% of drinkers). Among nondrinkers, 75% say they don't drink because "I'm going to drive" - 74% of drinkers cite the same reason when they choose not to drink

Your AlcoholEdu for College Impact Report includes detailed information about when, where, and why your students drink — and why they don't. This data can be invaluable in guiding your prevention programming for maximum impact.

EVERFI

5

5

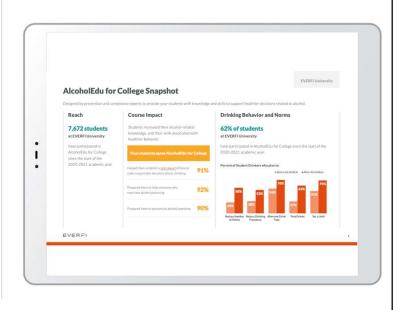


Impact Snapshot

In order to make the content of this report easier to share with your colleagues and stakeholders, we have included a Snapshot section that highlights and visually displays the most salient data points from the full report.

This take-away can help your data get more traction and increase interest in the full report, as well as the AlcoholEdu for College program at large.

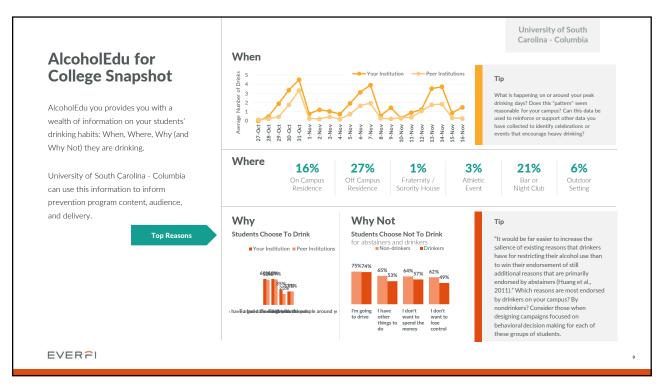
We recommend excerpting the Snapshot section from the full report and sharing with stakeholders, colleagues, and students who might be interested in the impact of the AlcoholEdu for College program, but have less direct experience in substance abuse prevention work.

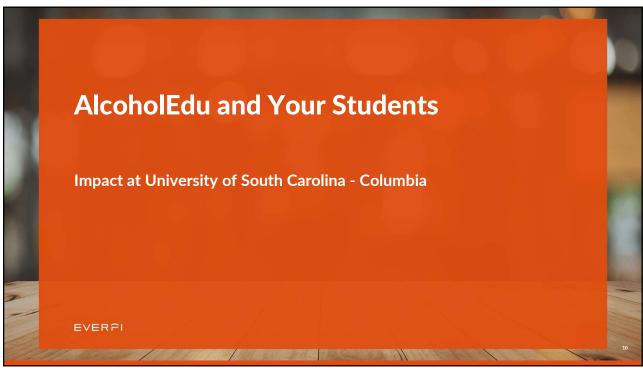


EVERFI

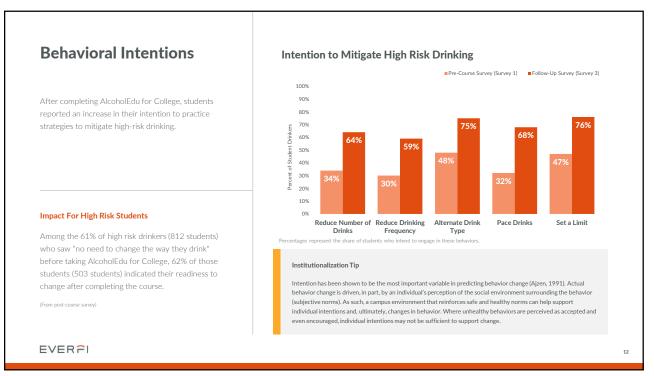
7

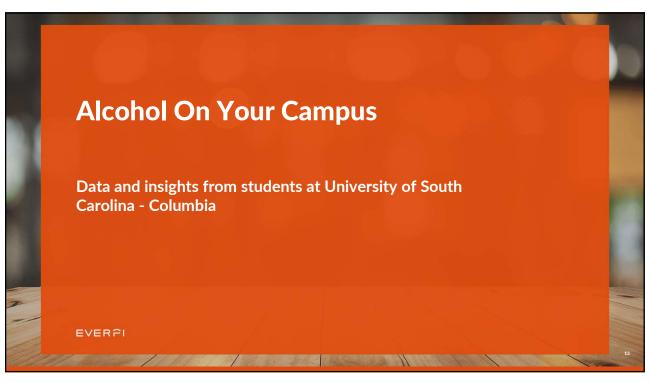
University of South Carolina - Columbia AlcoholEdu for College Snapshot Designed by prevention and compliance experts to provide your students with knowledge and skills to support healthier decisions related to alcohol. Reach **Drinking Behavior and Norms Course Impact** Intent to change drinking habits can be impacted by perceptions — Students increased their alcohol-related 7556 students or misperceptions — of peers' behavior. Prevention education can knowledge, and their skills associated with influence the students' perception of norms at your school and at University of South healthier behavior. Carolina - Columbia increase their intention to avoid risky behavior in the future. have participated in 69% of students at University of South Carolina -AlcoholEdu for College Columbia report that AlcoholEdu changed their perceptions of since the start of the others' drinking behavior. Percent of Student Drinkers who plan to: Helped them establish a plan ahead of time to 94% 2020-2021 academic make responsible decisions about drinking ■ Before AlcoholEdu ■ After AlcoholEdu Prepared them to help someone who 94% may have alcohol poisoning Prepared them to prevent an alcohol overdose 92% EVERFI












College Effect

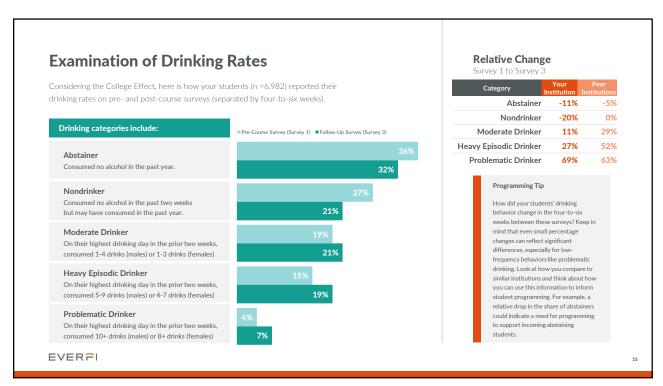
Nationally, student drinking rates follow a pattern: Alcohol use generally rises over the summer before students enter college, then increases substantially after their arrival on campus.

Institutions have a narrow window of opportunity for primary prevention. Through evidence-based education and prevention efforts, including AlcoholEdu for College, institutions can mitigate the impact of the College Effect.

To be most effective, these primary prevention efforts should address all students, not just those with a prior history of heavy or problematic drinking. Institutions should not overlook efforts to reinforce the behaviors of the healthy majority.



EVERFI





When Students Choose To Drink

The chart below shows student drinking rates over a three-week period of time. It represents the average number of drinks consumed by your students (drinkers only), compared to the average drinks consumed at peer institutions during that same three-week period.

(Follow-Up Survey, drinkers only, n = 3,263)



EVERFI

17

Where Students Choose To Drink

The most common locations where your students reported consuming alcohol recently, among those who had a drink in the previous two weeks.

(Follow-Up Survey (Survey 3), drinkers only, n = 3,263)

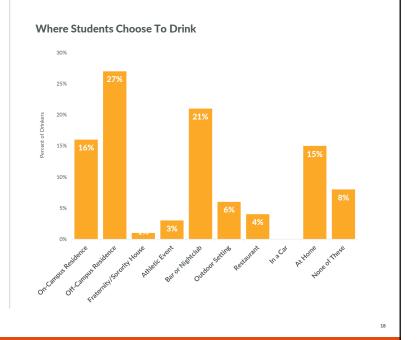
Policy Tip

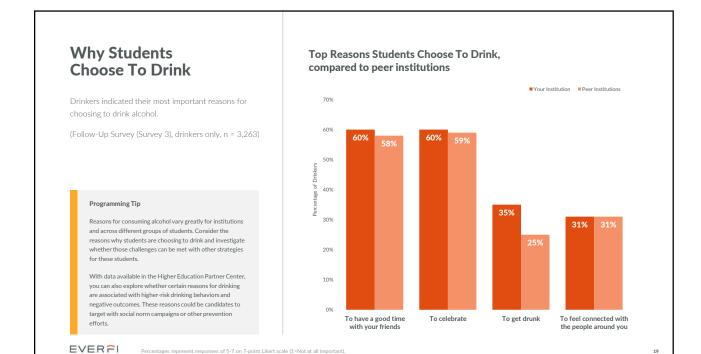
Certain drinking locations — including campus pubs, offcampus house parties — have been shown to be associated with significant negative outcomes (EVERFI, 2012). The same study also indicated that certain locations (on-campus dances and concerts) have a greater relationship with sexual assault than other locations.

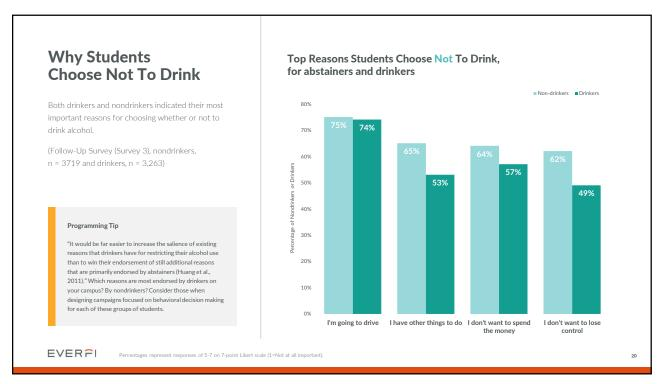
A more recent study found students living off-campus (without parents) report significantly more frequent alcohol consumption, drinking larger quantities, more frequent heavy drinking, and a greater number of negative alcohol-related outcomes than students living on-campus (Benz et al., 2017).

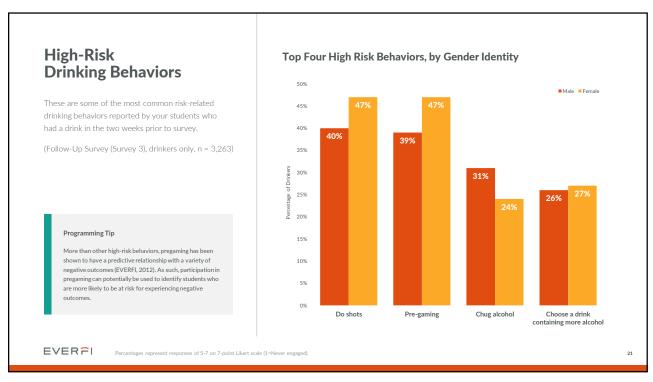
How can this research and drinking location data from your school inform housing and on-campus policy at your institution?

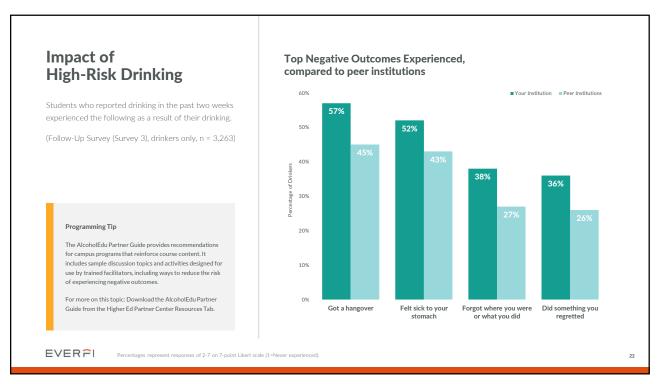
EVERFI

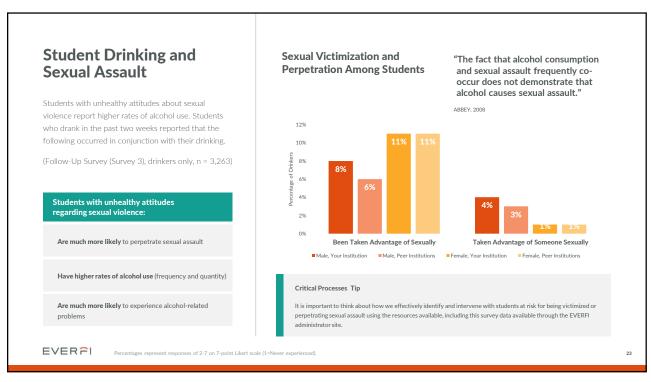


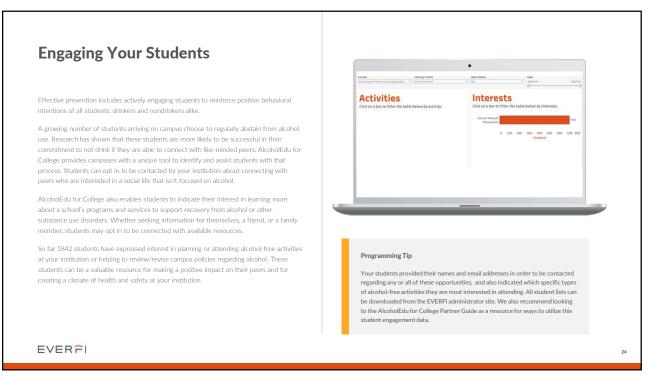














Student Demographics The following is a summary of the demographics of students who participated in AlcoholiEdu this year. Demographic information is self-reported by students as part of pre-course survey (Survey 1). All questions are optional, and students may choose not to share demographic information. Solve | Solve |

